

BATIONEL DOORS

INSPIRATION



RATIONEL DOORS

CHOOSE THE RIGHT DOOR FOR YOUR HOME

The door to your house is the gateway to your home. Your choice of entrance door and the way it looks influences your home's architectural expression. Therefore it is important that you carefully consider the opening and closing functions and the designs available from Rationel. Colour is another important aspect of expression to consider.

We hope you are inspired by the following pages.









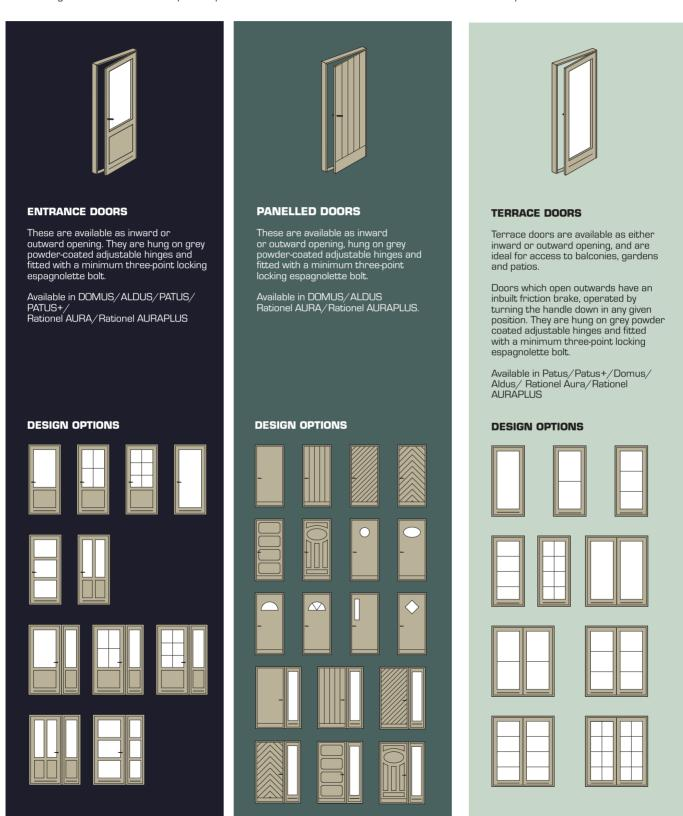






OPENING **TYPES**

The drawings shown below are examples of options available. Contact Rationel for information about further options.







WINDOW DOORS

Window doors are available as outward opening only, and are ideal for access to balconies, gardens and patios.

Window doors come fitted with an inbuilt friction brake, operated by turning the handle down in any given position. They are hung on grey powder coated adjustable hinges and fitted with a minimum three-point locking espagnolette bolt.








TILT AND TURN DOORS

Tilt and turn doors function in two ways. They are hinged from the side and open inwards, or for ventilation, the leaf can be tilted in at the top. Tilt and turn doors can be cleaned from the inside.





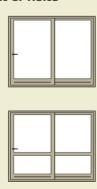


SLIDING PATIO DOORS

Rationel sliding patio doors are designed to be as beautiful as the views they frame. Sliding Patio Doors, where one half slides and the other is fixed, are ideal when space is at a premium.
The sliding part lifts easily and glides in front of the fixed section to create an opening of up to 1.55 metres.

Available in DOMUS/ALDUS/ Rationel AURAPLUS

DESIGN OPTIONS



RATIONEL ENTRANCE AND PANELLED DOORS



Entrance door with 6 raised panels



Entrance door with 5 raised panels



3. Entrance door with 2 glass panes and 3 raised panels



Entrance door with 4 glass panes and 3 raised panels



Entrance door with 6 glass panes and 2 raised panels



Entrance door with 6 glass panes and 1 smooth panel



Entrance door with 10 raised panels



Entrance door with 4 glass panes and 6 raised panels



Entrance door with 6 glass panes and 4 raised panels



10. Entrance door with 8 raised panels



Entrance door with 3 glass panes



12. Entrance door with 2 glass panes and 2 raised panels

RATIONEL ENTRANCE AND PANELLED DOORS



13. Entrance door with 3 glass panes



14. Entrance door with 2 glass panes



15. Entrance door with 2 glass panes



16. Entrance door with 2 glass panes and 4 raised panels



17. Entrance door with 6 raised panels



18. Entrance door with 4 raised panels



19. Entrance door with 8 glass panes



Panelled door, cottage style pattern



21. Panelled door with vertical pattern and glass pane (large)



Panelled door, smooth with glass pane (large)



23. Panelled door, smooth with 4 glass panes

RATIONEL ENTRANCE AND PANELLED DOORS



24. Panelled door with vertical pattern and glass pane (small)



25. Panelled door, smooth with glass pan



26. Panelled door with herringbone pattern and glass pane (small)



27. Panelled door, smooth



28. Panelled door, smooth with integrated sidelight



29. Panelled door with herringbone pattern and integrated sidelight



30. Panelled door, smooth with sidelight



31. Panelled door, smooth with sidelight and toplight



Panelled door with classical pattern and glass pane



Panelled door with classical pattern



Panelled door, smooth with round glass pane (large)



Panelled door, smooth with glass pane (small)

RATIONEL TERRACE DOORS / WINDOW DOOR / SLIDING DOORS



36. Terrace door 1 glass pane Double rail



37. Terrace door 8 glass panes Double rail



38. Terrace door 1 glass pane Single rail



Double window door 2 glass pane Single rail



40. Double Terrace door 16 glass panes Double rail



Sliding patio door 2 glass panes Double rail

Entrance doors in PATUS and DOMUS systems can be delivered with either raised or smooth panels. Entrance doors in PATUS +, ALDUS, Rationel AURA and AURAPLUS systems are available with smooth panels only. Window doors are only avaiable in Rationel AURA and AURAPLUS. Sliding patio door is not avaiable in PATUS and PATUS+.

RATIONEL DOORS

COLOURS

When choosing doors from Rationel, it is possible to enhance the appearance and character of your house through your choice of colour. Our standard colours suit the majority of architectural styles and traditions in the United Kingdom. We also offer a special range of colours, which you can use to highlight particular features of your home.

STANDARD RAL COLOURS

Rationel doors are available in one standard colour on both the inside and outside of the frame. It is also possible to have a split colour solution, where you are able to have a different colour on the outside to what you choose for the inside (excluding Aura). There is an additional cost for split colours on the timber ranges.

STANDARD RAL COLOURS

The colours shown cannot be reproduced exactly





CLEAR LACQUER: (ALDUS & DOMUS INTERNAL ONLY)

GRANITE COLOURS (ALUMINIUM ONLY)

The colours shown cannot be reproduced exactly



RATIONEL DOORS -

SECURITY IN DOORS

Security performance is a significant factor when it comes to selecting doors. Rationel's experience with Housing Associations, community developments and commercial projects, means that the security and safety of our products is second to none.

SECURED BY DESIGN

Our enhanced doors have been tested and marked according to several national and European standards, including 'Secured by Design'.

To be certified under this initiative, the door frame and corresponding lock and hardware set has to be able to withstand a series of physical tests based on common burglary methods. Rationel has a wide range of products, which meet 'Secured by Design' specifications.

RATIONEL SBD DOORS



1. A three-point espagnolette locking mechanism is one of the burglary inhibiting features of Rationel doors.



2. A reinforced espagnolette which increase the strength of all the door closing points.



3. Extra-strong reinforced screws increase the strength of all door hinges.



4. Hook bolts in hardened steel combined with a reinforced front plate can resist even severe attacks from a burglars' tools.



5. The length of time it takes to break a laminated pane will discourage even the most persi stent burglar.

Enhanced ironmongery

Three-point espagnolette locking mechanism and hook bolt

Security receiver for the bolts

Enhanced hinges and angled screws

Security sealant is used to fit the glass

Laminated Glass pane

Secured by Design



WINDOWS WITH VISION

Good, solid, quality workmanship has characterised Rationel's windows and doors since the first products were shipped from our factory in Sdr. Felding in 1954. Based on this sound foundation, Rationel is today an international company with sales offices in Great Britain, Ireland and Denmark.

Rationel manufactures energy saving windows and doors of premium quality in terms of both comfort and security. Our continuous programme of research and development ensures that the company always meets current statutory requirements as well as market requirements for design and functionality.

For further information about our wide range of windows and doors, for classic and modern buildings, please visit

www.rationel.co.uk

Rationel is part of the DOVISTA Group, which consists of ten leading door and window companies in Europe. DOVISTA A/S is owned by VKR Holding and employs approximately 13,500 people in more than 40 countries.











